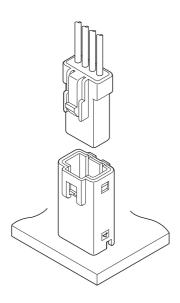


JWPF CONNECTOR

2.0mm pitch/Disconnectable Crimp style connectors



This JWPF connector can be used for the place of which especially waterproof is required.

This is the wire-to-board connector that is grade 7 ingress protection of JIS C 0920 (IPX7 of IEC 60529).

- · Waterproof performance
- · Contained seal ring
- Solid rubber seal
- Double-spring construction
- Housing-to-terminal locks
- Inner housing lock
- Header for use specifically with resin coated ("potted") PC board

Specifications -

• Current rating: 3 A AC, DC (AWG #22)

Voltage rating: 100 V AC, DC
Temperature range: -55°C to +85°C

(including temperature rise in applying

electrical current)

• Contact resistance: Initial value/ $10 \text{ m}\Omega$ max.

After environmental tests/ 15 m Ω max.

• Insulation resistance: 1,000 MΩ min.

• Withstanding voltage: 1,000 VAC/minute

 Applicable wire: AWG #26 to #22 0.13 to 0.33 mm²

Insulation O.D./ 1.4 to 1.7 mm

• Waterproof grade: Grade 7 ingress protection of JIS C 0920

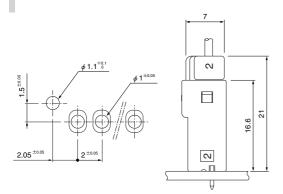
(IPX7 of IEC 60529)

- * Refer to "General Instruction and Notice when using Terminals and Connectors" at the end of this catalog.
- * Contact JST for details.
- * Compliant with RoHS.

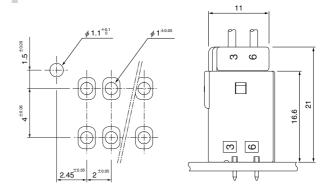
Standards

Recognized E60389

Single-row type



Double-row type

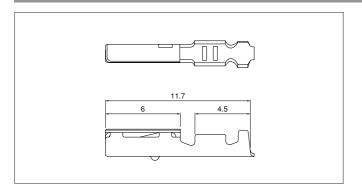


Note: 1. The above figure is the figure viewed from the connector mounting side.

- 2. Tolerances are non-cumulative: ±0.05mm for all centers.
- 3. Hole dimension differ according to the type of PC board and piercing method. If PC boards made of hard material are used, the hole dimensions should be larger. The dimensions above should serve as a guideline. Contact JST for details.

JWPF CONNECTOR

Contact



Model No.	Applicable wire		Insulation O.D	Olt : / I
woder No.	mm²	AWG#	(mm)	Q'ty / reel
SWPR-001T-P025	0.13~0.33	26~22	1.4~1.7	8,200

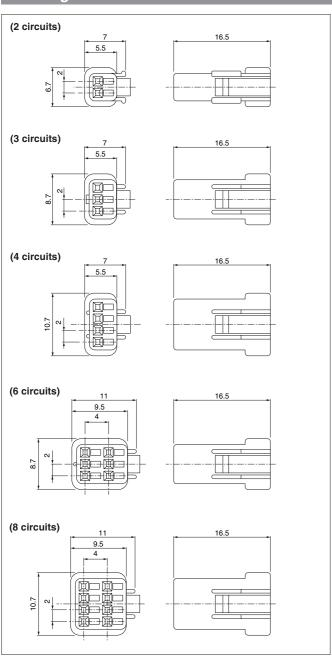
Material and Finish

Copper alloy, tin-plated (reflow treatment)

RoHS compliance

Contact	Crimping machine	Applicator			
		Crimp applicator	Dies	Crimp applicator with dies	
SWPR-001T-P025	AP-K2N	MKS-L	MK/SWPR/T-001-025	APLMK SWPR/T001-025	
		_	_	_	

Housing



Note: Housing comes	with seal	rubber plate.
---------------------	-----------	---------------

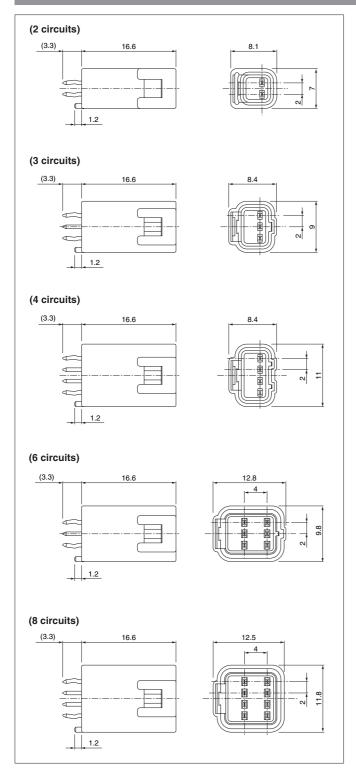
Circuits	Model No.	Q'ty / bag
2	02R-JWPF-VSLE-S	1,000
3	03R-JWPF-VSLE-S	1,000
4	04R-JWPF-VSLE-S	1,000
6	06R-JWPF-VSLE-D	1,000
8	08R-JWPF-VSLE-D	1,000

Material
PBT, UL94V-0, natural (white)

RoHS compliance

JWPF CONNECTOR

Shrouded header



Model No.	Q'ty / box
B02B-JWPF-SK-R	825
B03B-JWPF-SK-R	650
B04B-JWPF-SK-R	525
B06B-JWPF-SK-R	330
B08B-JWPF-SK-R	270
	B02B-JWPF-SK-R B03B-JWPF-SK-R B04B-JWPF-SK-R B06B-JWPF-SK-R

Press pin: Copper alloy, tin-plated (reflow treatment) Seal ring: Silicon rubber Seal ring holder: PBT, UL94V-0, yellow Wafer: Glass-filled PBT, UL94V-0, natural (white)

Material and Finish

RoHS compliance This product displays (LF)(SN) on a label.