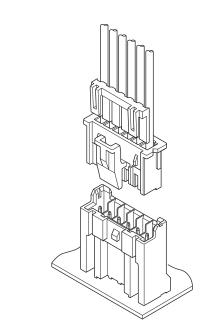




2.5 mm pitch/Wire-to-Board connectors/Crimp style and Mating style



This is the retainer mountable 2.5 mm pitch high-box type connector with 20.5 mm mounting height.

Fully shrouded header provides a structure that is resistant to vibration and prying.

- Secure lock mechanism
- Fully shrouded header
- Header suitable for potting process
- PC board layout is exactly same as XA connector
- Retainer mountable type

# Specifications

- Current rating: 3 A AC/DC (AWG #22)
- Voltage rating: 250 V AC/DC
- Temperature range: -25°C to +85°C (including temperature rise in applying electrical current)
- Contact resistance:
  - Initial value/ 10 m $\Omega$  max.
  - After environmental tests/ 20 m $\Omega$  max.
- Insulation resistance: 1,000  $M\Omega\,$  min.
- Withstanding voltage:

There shall be no breakdown or flashover while applying 1,000 VAC for one minute.

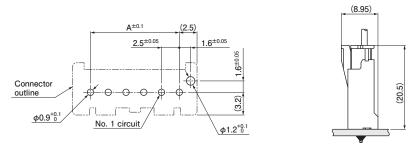
- Applicable wire range: Conductor size/ AWG #26 to AWG #22 Insulation O.D. / φ1.2 mm to φ1.9 mm
- Applicable PC board thickness: 1.6 mm
- \* Please refer to the "Handling Precautions for Terminals and Connectors" on our website (listed in the "Technical Documents" column on the Product Information page) before use.
- RoHS2 compliance
- \* Dimensional unit: mm
- \* Contact JST for details.

# Standards

For information on overseas standard registrations, please refer to the "List of Registered Overseas Standards" on our website (listed in the "Technical Documents" column on the Product Information page).

\* Specifications registered to overseas standards may differ from the general specifications listed above.

### PC board layout and Assembly layout



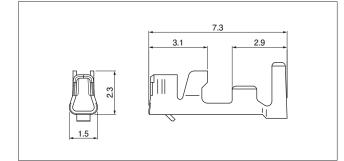
Note: 1. The PC board layout is the figure viewed from the connector mounting side.

- 2. Dimension A: See "Header" section on page 2.
- 3. Tolerance for the PCB hole pitch shall be  $\pm$  0.05, and shall not accumulate more than  $\pm$  0.1.

4. Hole dimensions differ according to the type of PC board and piercing method. Larger hole diameters are required when using the hard material such as glass fabric PC board. The above dimensions are reference values. Please contact JST for details.

# **PXA CONNECTOR**

## Contact



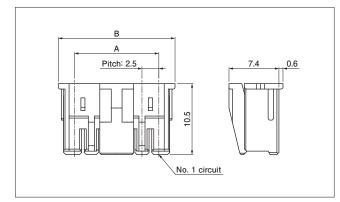
Applicable wire range			
Conductor size AWG (mm <sup>2</sup> )	Insulation O.D. (mm)	reel	
#26 to #22 (0.13 to 0.33)	1.2 to 1.9	7,000	
Material and Surface finish, etc.			
Phosphor bronze, tin-plated			
	Conductor size AWG (mm <sup>2</sup> ) #26 to #22 (0.13 to 0.33) Material and Surface finis	Conductor sizeAWG (mm2)Insulation O.D. (mm)#26 to#22 (0.13 to 0.33)1.2 to 1.9Material and Surface finish, etc.	

### Crimping machine

Contact	Crimping machine	Applicator	Crimp applicator with dies
SPXA-001T-P0.6	AP-K2N	MKS-L	APLMK SPXA001-06

Note: Contact JST for fully automatic crimping applicator.

## Housing



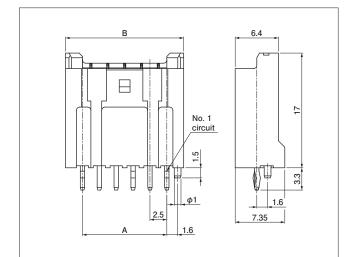
No. of	No. of Model No.	Dimensions (mm)		Q'ty/bag
circuits		А	В	G ty/ Dag
2	PXARP-02V	2.5	7.3	1,000
3	PXARP-03V	5.0	9.8	1,000
6	PXARP-06V	12.5	17.3	1,000

Material and Surface finish, etc.

PA 66, natural (white)

Note: For flame retardant grade of resin material used, please refer to the "List of Registered Overseas Standards" on our website (listed in the "Technical Documents" column on the Product Information page).

### Header



No. of		Dimensions (mm)		Q'ty/box
circuits		А	В	G ty/ DOX
2	BH02B-PXASK	2.5	7.5	400
3	BH03B-PXASK	5.0	10.0	400
6	BH06B-PXASK	12.5	17.5	200
	Material and Surface	finish, etc.		

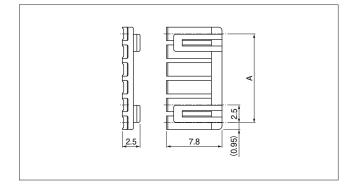
Post: Copper alloy, copper-undercoated, tin-plated Wafer: PA 66 (Glass-filled), natural (ivory)

Note: 1. This product displays (LF)(SN) on a label.

 For flame retardant grade of resin material used, please refer to the "List of Registered Overseas Standards" on our website (listed in the "Technical Documents" column on the Product Information page).

# **PXA CONNECTOR**

## Retainer

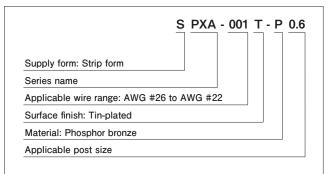


No. of circuits	Model No.	А	Q'ty/bag
2	XMS-02V	2.5	1,000
3	XMS-03V	5.0	1,000
6	XMS-06V	12.5	1,000
Material and Surface finish, etc.			
PA 66 (Glass-filled), natural (ivory)			

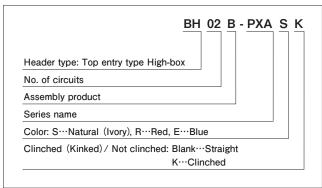
Note: For flame retardant grade of resin material used, please refer to the "List of Registered Overseas Standards" on our website (listed in the "Technical Documents" column on the Product Information page).

### Model number allocation

#### Contact



### Header



#### Housing

	PXA RP - 02 V -
Series name	
Type: Plug (Retainer mountable type)	
No. of circuits	
Auxiliary symbol	
Color: Blank…Natural (White), K…Black, R…Red, E…Blue	

### Retainer

